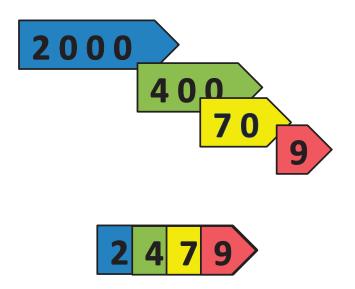
## **Arrow cards**

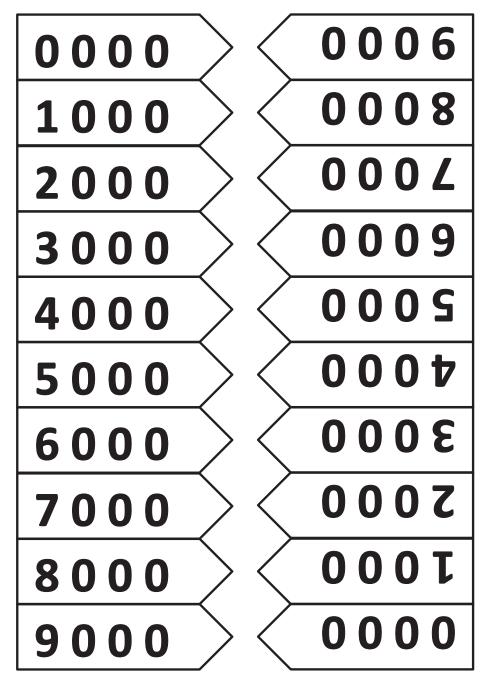
## Directions:

- Duplicate each of the following pages on a different color paper.
- Cut along line to create arrow cards.
- Create multi-digit numerals by combining arrows of different colors.
- Handy rules for students include: 1) You may only use one arrow of each color. 2) The arrows must align when you form your number.



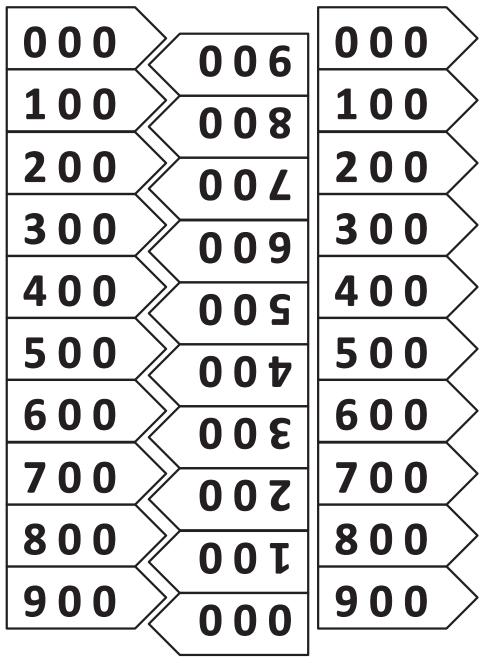
Teaching Number in the Classroom with 4–8-Year-Olds Chapter 9, IA9.10, p. 175

2 sets of thousands arrows




Teaching Number in the Classroom with 4–8-Year-Olds Chapter 9, IA9.10, p. 175

3 sets of hundreds arrows




Teaching Number in the Classroom with 4–8-Year-Olds Chapter 9, IA9.10, p. 175

4 sets of tens arrows



Teaching Number in the Classroom with 4–8-Year-Olds Chapter 9, IA9.10, p. 175

## 7 sets of ones arrows



Teaching Number in the Classroom with 4–8-Year-Olds Chapter 9, IA9.10, p. 175